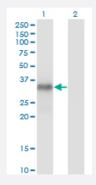


# MYOG monoclonal antibody (M04), clone 2E7

Catalog # H00004656-M04 Size 100 ug

#### **Applications**

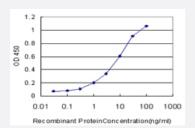


#### Western Blot (Transfected lysate)

Western Blot analysis of MYOG expression in transfected 293T cell line by MYOG monoclonal antibody (M04), clone 2E7.

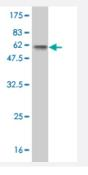
Lane 1: MYOG transfected lysate(25 KDa).

Lane 2: Non-transfected lysate.



## Sandwich ELISA (Recombinant protein)

Detection limit for recombinant GST tagged MYOG is approximately 0.3ng/ml as a capture antibody.



Western Blot detection against Immunogen (50.38 KDa).

## **Specification**

**Product Description** 

Mouse monoclonal antibody raised against a full length recombinant MYOG.



#### **Product Information**

Immunogen	MYOG (AAH53899, 1 a.a. $\sim$ 224 a.a) full-length recombinant protein with GST tag. MW of the GST tag alone is 26 KDa.
Sequence	MELYETSPYFYQEPRFYDGENYLPVHLQGFEPPGYERTELTLSPEAPGPLEDKGLGTPEHCPGQ CLPWACKVCKRKSVSVDRRRAATLREKRRLKKVNEAFEALKRSTLLNPNQRLPKVEILRSAIQYIE RLQALLSSLNQEERDLRYRGGGGPQPGVPSECSSHSASCSPEWGSALEFSANPGDHLLTADPT DAHNLHSLTSIVDSITVEDVSVAFPDETMPN
Host	Mouse
Reactivity	Human
Isotype	lgG
Quality Control Testing	Antibody Reactive Against Recombinant Protein.  Western Blot detection against Immunogen (50.38 KDa).
Storage Buffer	In 1x PBS, pH 7.4
Storage Instruction	Store at -20°C or lower. Aliquot to avoid repeated freezing and thawing.

## **Applications**

Western Blot (Transfected lysate)

Western Blot analysis of MYOG expression in transfected 293T cell line by MYOG monoclonal antibody (M04), clone 2E7.

Lane 1: MYOG transfected lysate(25 KDa).

Lane 2: Non-transfected lysate.

**Protocol Download** 

Western Blot (Recombinant protein)

**Protocol Download** 

Sandwich ELISA (Recombinant protein)

Detection limit for recombinant GST tagged MYOG is approximately 0.3ng/ml as a capture antibody.

Protocol Download

ELISA

#### Gene Info — MYOG

Entrez GenelD

<u>4656</u>



# **Product Information**

GeneBank Accession#	BC053899
Protein Accession#	AAH53899
Gene Name	MYOG
Gene Alias	MYF4, MYOGENIN, bHLHc3
Gene Description	myogenin (myogenic factor 4)
Omim ID	<u>159980</u>
Gene Ontology	<u>Hyperlink</u>
Gene Summary	Myogenin is a muscle-specific transcription factor that can induce myogenesis in a variety of cell t ypes in tissue culture. It is a member of a large family of proteins related by sequence homology, t he helix-loop-helix (HLH) proteins. It is essential for the development of functional skeletal muscle. [provided by RefSeq
Other Designations	Myogenic factor-4; myogenin OTTHUMP00000039094 myogenic factor 4 myogenin