

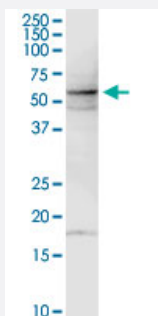
MaxPab®

# FAIM3 purified MaxPab rabbit polyclonal antibody (D01P)

Catalog # H00009214-D01P

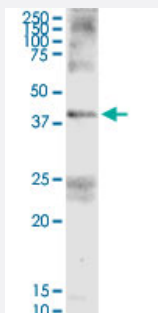
Size 100 ug

## Applications



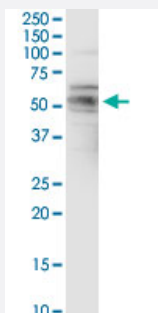
### Western Blot (Tissue lysate)

FAIM3 MaxPab rabbit polyclonal antibody. Western Blot analysis of FAIM3 expression in human liver.



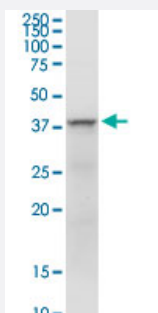
### Western Blot (Tissue lysate)

FAIM3 MaxPab rabbit polyclonal antibody. Western Blot analysis of FAIM3 expression in human spleen.



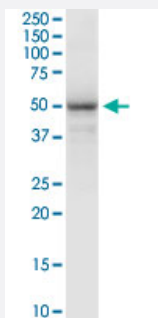
### Western Blot (Tissue lysate)

FAIM3 MaxPab rabbit polyclonal antibody. Western Blot analysis of FAIM3 expression in rat brain.



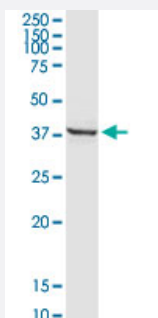
### Western Blot (Tissue lysate)

FAIM3 MaxPab rabbit polyclonal antibody. Western Blot analysis of FAIM3 expression in mouse testis.



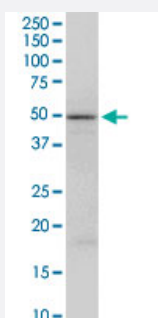
### Western Blot (Tissue lysate)

FAIM3 MaxPab rabbit polyclonal antibody. Western Blot analysis of FAIM3 expression in human colon.



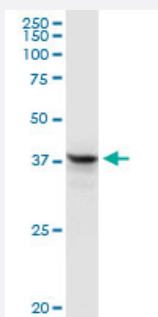
### Western Blot (Tissue lysate)

FAIM3 MaxPab rabbit polyclonal antibody. Western Blot analysis of FAIM3 expression in mouse kidney.



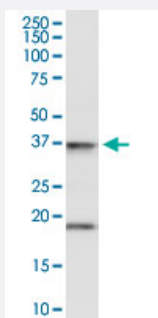
### Western Blot (Cell lysate)

FAIM3 MaxPab rabbit polyclonal antibody. Western Blot analysis of FAIM3 expression in NIH/3T3.




### Western Blot (Cell lysate)

FAIM3 MaxPab rabbit polyclonal antibody. Western Blot analysis of FAIM3 expression in Jurkat.



### Western Blot (Cell lysate)

FAIM3 MaxPab rabbit polyclonal antibody. Western Blot analysis of FAIM3 expression in Raw 264.7.



## Western Blot (Transfected lysate)

Western Blot analysis of FAIM3 expression in transfected 293T cell line ([H00009214-T02](#)) by FAIM3 MaxPab polyclonal antibody.

Lane 1: FAIM3 transfected lysate(42.90 KDa).

Lane 2: Non-transfected lysate.

## Specification

<b>Product Description</b>	Rabbit polyclonal antibody raised against a full-length human FAIM3 protein.
<b>Immunogen</b>	FAIM3 (NP_005440.1, 1 a.a. ~ 390 a.a) full-length human protein.
<b>Sequence</b>	MDFWLWPLYFLPVSGALRILPEVKVEGELGGSVTIKCPLPEMHVRYLCREMAGSGTCGTVVSTT NFIKAEYKGRVTLKQYPRKNLFLVEVTQLTESDSGVYACGAGMNTDRGKTQKVTLNVHSEYEPSW EEQPMPETPKWFHLPYLFQMPAYASSSKFVTRVTPAQRGKVPPVHHSSPTTQITHRPRVSRAS SVAGDKPRTFLPSTTASKISALEGLLKPQTPSYNHHTRLHRQRALDYGSQSGREGQGQHILPTILG LFLALLGLVVKRAVERRKALSRARRLAVRMRALESSQRPRGSPRPRSQNNYSACPRRARGA DAAGTGEAPVPGPGAPLPPAPLQVSESPWLHAPSLKTSCEYVSLYHQPAAAMMEDSDSDDYINV PA
<b>Host</b>	Rabbit
<b>Reactivity</b>	Human, Mouse, Rat
<b>Interspecies Antigen Sequence</b>	Mouse (57); Rat (54)
<b>Quality Control Testing</b>	Antibody reactive against mammalian transfected lysate.
<b>Storage Buffer</b>	In 1x PBS, pH 7.4
<b>Storage Instruction</b>	Store at -20°C or lower. Aliquot to avoid repeated freezing and thawing.

## Applications

### ● Western Blot (Tissue lysate)

FAIM3 MaxPab rabbit polyclonal antibody. Western Blot analysis of FAIM3 expression in human liver.

[Protocol Download](#)

- Western Blot (Tissue lysate)

FAIM3 MaxPab rabbit polyclonal antibody. Western Blot analysis of FAIM3 expression in human spleen.

[Protocol Download](#)

- Western Blot (Tissue lysate)

FAIM3 MaxPab rabbit polyclonal antibody. Western Blot analysis of FAIM3 expression in rat brain.

[Protocol Download](#)

- Western Blot (Tissue lysate)

FAIM3 MaxPab rabbit polyclonal antibody. Western Blot analysis of FAIM3 expression in mouse testis.

[Protocol Download](#)

- Western Blot (Tissue lysate)

FAIM3 MaxPab rabbit polyclonal antibody. Western Blot analysis of FAIM3 expression in human colon.

[Protocol Download](#)

- Western Blot (Tissue lysate)

FAIM3 MaxPab rabbit polyclonal antibody. Western Blot analysis of FAIM3 expression in mouse kidney.

[Protocol Download](#)

- Western Blot (Cell lysate)

FAIM3 MaxPab rabbit polyclonal antibody. Western Blot analysis of FAIM3 expression in NIH/3T3.

[Protocol Download](#)

- Western Blot (Cell lysate)

FAIM3 MaxPab rabbit polyclonal antibody. Western Blot analysis of FAIM3 expression in Jurkat.

[Protocol Download](#)

- Western Blot (Cell lysate)

FAIM3 MaxPab rabbit polyclonal antibody. Western Blot analysis of FAIM3 expression in Raw 264.7.

[Protocol Download](#)

- Western Blot (Transfected lysate)

Western Blot analysis of FAIM3 expression in transfected 293T cell line ([H00009214-T02](#)) by FAIM3 MaxPab polyclonal antibody.

Lane 1: FAIM3 transfected lysate(42.90 KDa).

Lane 2: Non-transfected lysate.

[Protocol Download](#)

## Gene Info — FAIM3

Entrez GeneID	<a href="#">9214</a>
---------------	----------------------

GeneBank Accession#	<a href="#">NM_005449</a>
---------------------	---------------------------

Protein Accession#	<a href="#">NP_005440.1</a>
--------------------	-----------------------------

Gene Name	FAIM3
-----------	-------

Gene Alias	TOSO
------------	------

Gene Description	Fas apoptotic inhibitory molecule 3
------------------	-------------------------------------

Omim ID	<a href="#">606015</a>
---------	------------------------

Gene Ontology	<a href="#">Hyperlink</a>
---------------	---------------------------

Other Designations	OTTHUMP00000034619 regulator of Fas-induced apoptosis
--------------------	---